# Database Austin

# Open Source Refugee Shelter Management

rsm@dbaustin.com www.dbaustin.com
Status Update
August 22 2022

#### **Table of Contents**

Jverview	1
Refugee Reports	2
Group Report	
Customizable Reports	
Census Report	
Demographics and Stats	
Update to the Admin Dashboard	
New Login Screen	
Upcoming Activities	

#### **Overview**

The Refugee Shelter Manager (RSM) is an open source web-based application to help you manage the operational aspects of your refugee shelter.

Another productive week as we progress toward beta testing!

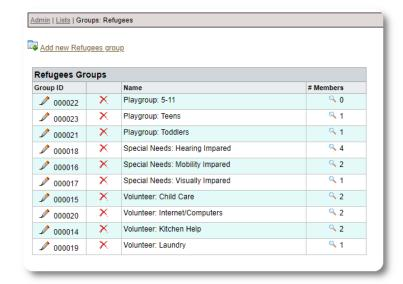
If you are interested in a test account, please contact rsm@dbaustin.com.

## **Refugee Reports**

#### **Group Report**

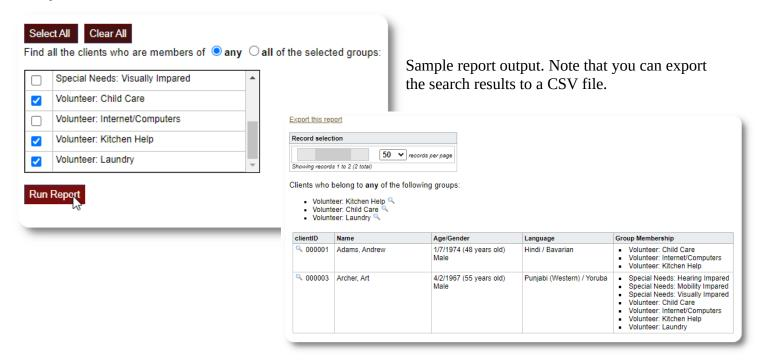
Groups are a powerful feature of the RSM. You can create groups that are important to your organization, then add or remove refugees as needed. For example, you may want to create a group for refugees who would like to volunteer in the kitchen. You can then run a report to look for helpers to make dinner.





Groups can be managed from the Admin Lists screen.

An example group report: find all the refugees that are in any of these groups: Child Care / Kitchen Help / Laundry

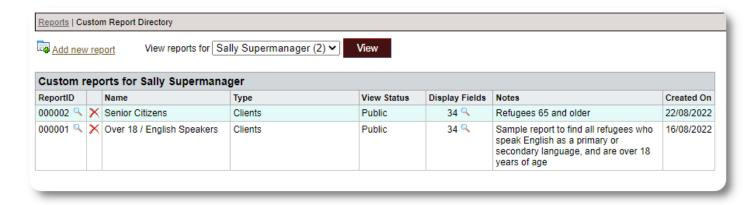


### **Customizable Reports**

You can create reports that are specific to the needs of your organization. The reports allow you to search, sort, and display refugee record fields, as well as fields you've created in your custom tables.



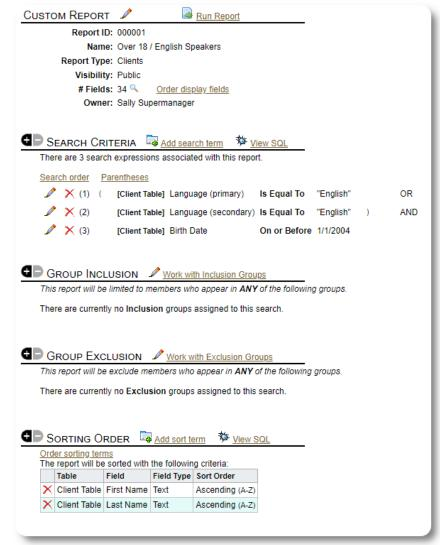
Here is an example of the report directory. Admins can share custom reports between users.



An example of a report that finds refugees who are over 18 and have English as either a primary or secondary language.

50 v records per page

Azealia



Sample report output. Note that you can export the report as a CSV file.

Client:Refugee Client:Enrollment Client:Last Name Date

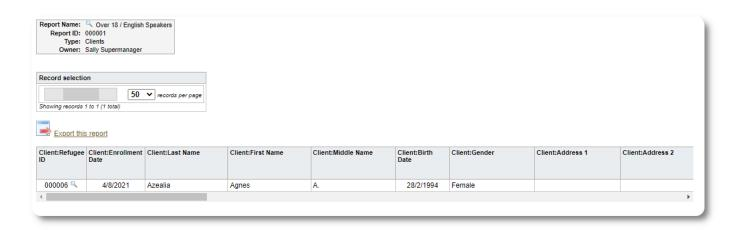
4/8/2021

Record selection

Showing records 1 to 1 (1 total)

Export this report

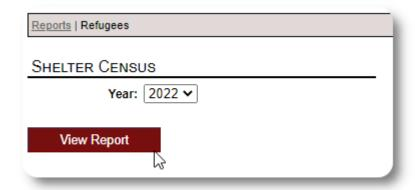
000006 🔍

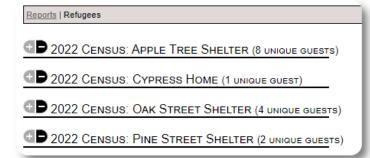


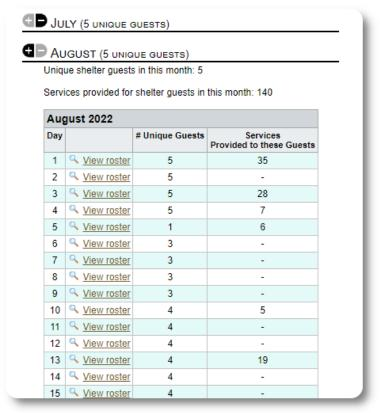
## **Census Report**

The census report allows you to review occupancy and services, by shelter, for any year. The details are broken down by month.





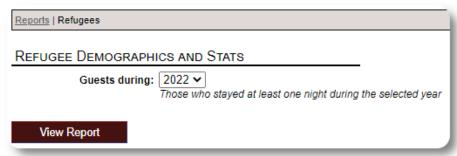




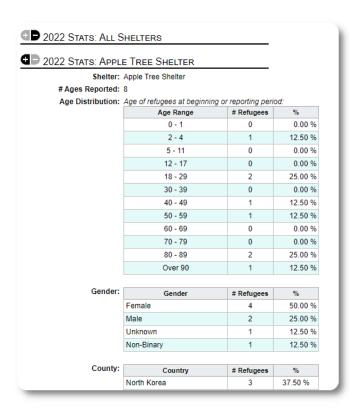
#### **Demographics and Stats**

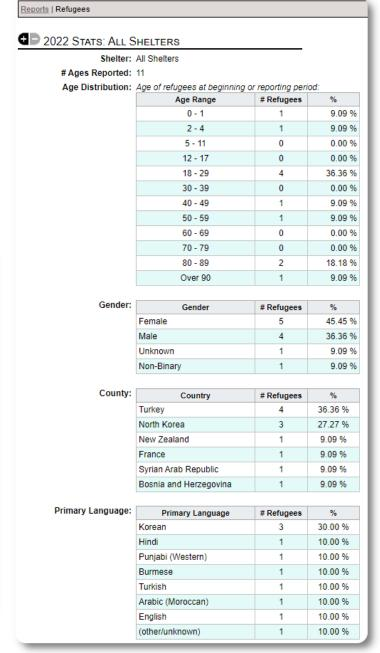
The new Demographics and Stats report allows you to review age distribution, language, gender and country of refugees who have stayed at your facilities.





The report shows both stats for your entire organization and a breakout by shelter.





# **Update to the Admin Dashboard**

The admin dashboard has been updated to contain the current guest count and capacity rates for your shelters.

Welcome to the Refugee Shelter Manager!

SHELTERS

Your Shelters				
shelterID	Name/Address	Current Guests / Rooms	Color-Code	
00003 🔍	Apple Tree Shelter 123 Apple Blossom Sarajevo Canton Sarajevo, FB&H 78123 BA	current guests: 4 rooms: 7 max. occupancy: 34 % capacity: 11.8 %		
00004 🥄	Cypress Home 8787 Cypress Blvd Suite 100 Tuzla, FB&H 987654 BA	current guests: 0 rooms: 4 max. occupancy: 33 % capacity: 0.0 %		
00002 🥄	Oak Street Shelter 765 Acorn Ave. Sarajevo, RZS 789098 BA	current guests: 3 rooms: 4 max. occupancy: 19 % capacity: 15.8 %	We are working on the plumbing at the Oak and Pine Street Shelters	
00001 🥄	Pine Street Shelter 123 Pine Treeville, FB&H 12345 BA	current guests: 0 rooms: 3 max. occupancy: 12 % capacity: 0.0 %	We are working on the plumbing at the Oak and Pine Street Shelters	



■ INCIDENT REPORTS (PAST 7 DAYS)

## **New Login Screen**

Thanks to Danijel for the suggestion of updating the log-in screen. We now have a screen that features the world at night, but may have a custom art design in the future!



# **Upcoming Activities**

The upcoming week will focus on:

- Preparation for beta testing
- Considering ideas for a user's guide. PDF? WordPress? Joomla?